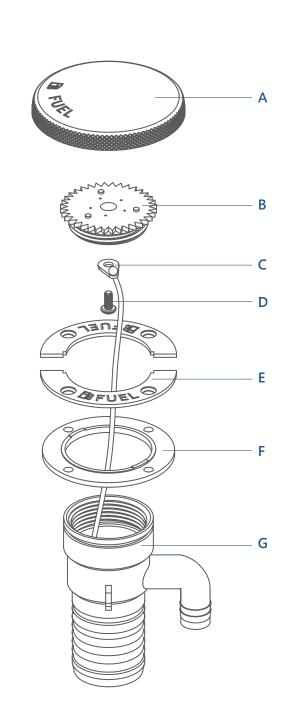
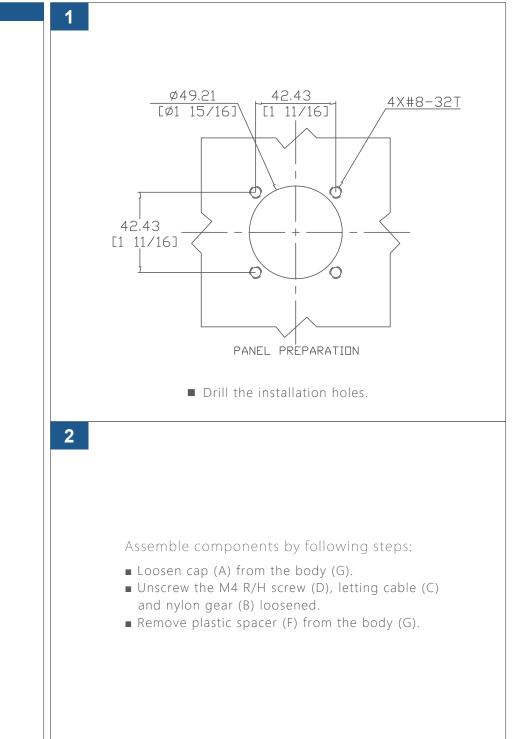
Marine Toun VENTED DECK FILL MANUAL

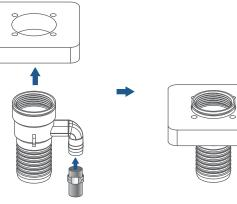
Exploded Drawing



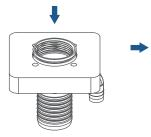


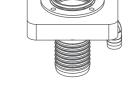
- А. Сар
- B. Nylon gear
- C. Cable
- D. M4 R/H screw
- E. SS split ring*2
- F. Plastic spacer
- G. Body

4



The hose can be attached to the deck fill before installation the fill. Place the body (G) to the cut-out.



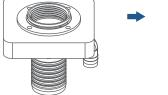


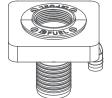
Put the plastic spacer (F) on the top of body (A).



5

8

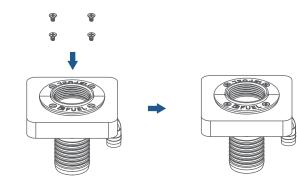




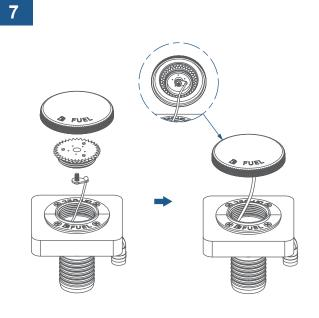
Put the SS split rings (E) on the plastic spacer (F).

6

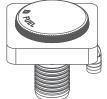
3



Screw in four M4 or #8 screws (not included).



Screw the nylon gear (B) and the cable (C) on the cap (A) by M4 R/H screw (D).



Complete the installation by tightening together the cap (A) and the body (G).